

Installation Instruction Document No.: 001.40.10.02

Product Installation Guidelines

Version 1, 14 October 2021, Page 1 of 5

Horizontal/Vertical Floor Drain Combo



111103

0

@0((((a. 20)))))

PRODUCT CODES:

- DH2B04RX
- DH2B04SX
- DV4S06SX
- DV4S06VX
- DV4S08SX

SPECIFICATIONS

Horizontal Floor Drain Combo

- Cast stainless steel floor drain assembly
- Threaded BSP
- Stainless steel lock down Allen key screws for grate
- Stainless steel grate
- Machined/linished surface
- Enamel coated cast iron shallow horizontal body
- Balcony body ideal for thin slabs such as balconies and multistorey applications
- Ideal for all multistorey applications such as office towers, hotels, hospitals, shopping centres and apartment blocks

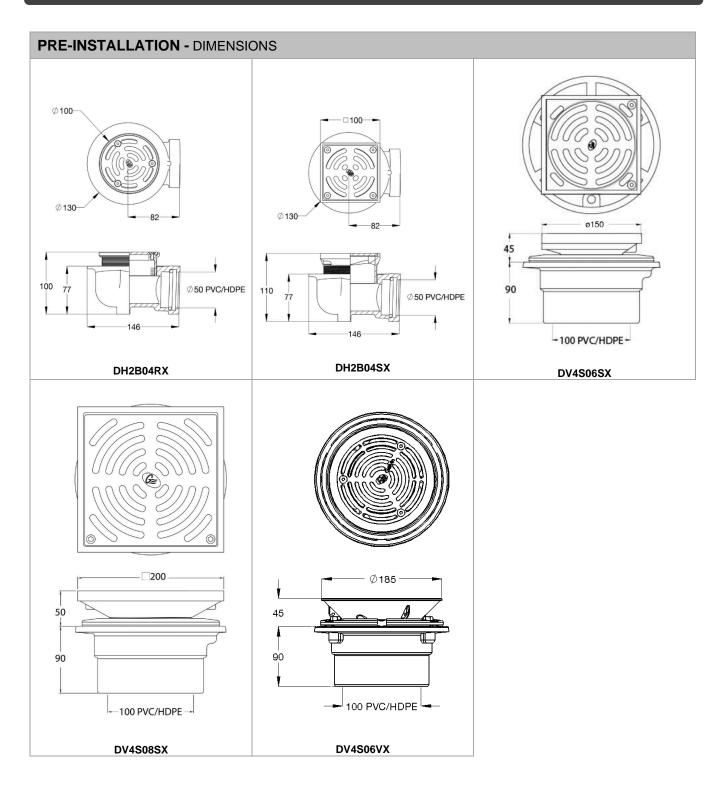
Vertical Floor Drain Combo

- Cast stainless steel floor drain assembly
- Also available for vinyl floor application
- Threaded BSP
- Stainless steel lock down Allen key screws for grate
- Stainless steel grate
- Machined/linished surface
- Enamel coated ductile iron multi-purpose vertical built-in puddle flange body
- Dual purpose reversible membrane clamping collar with weep holes
- Ideal for commercial kitchens, carparks, shopping centres and educational facilities

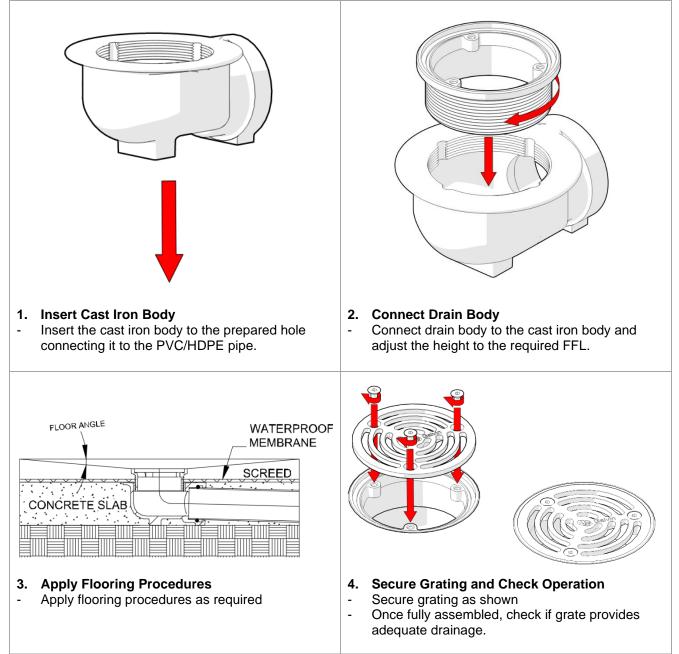
TECHNICAL DATA

Grate Shape		Round/Square
Outlet		50, 100 PVC/HDPE/CU
Material	Grate	Stainless Steel
	Body	Cast/Ductile Iron

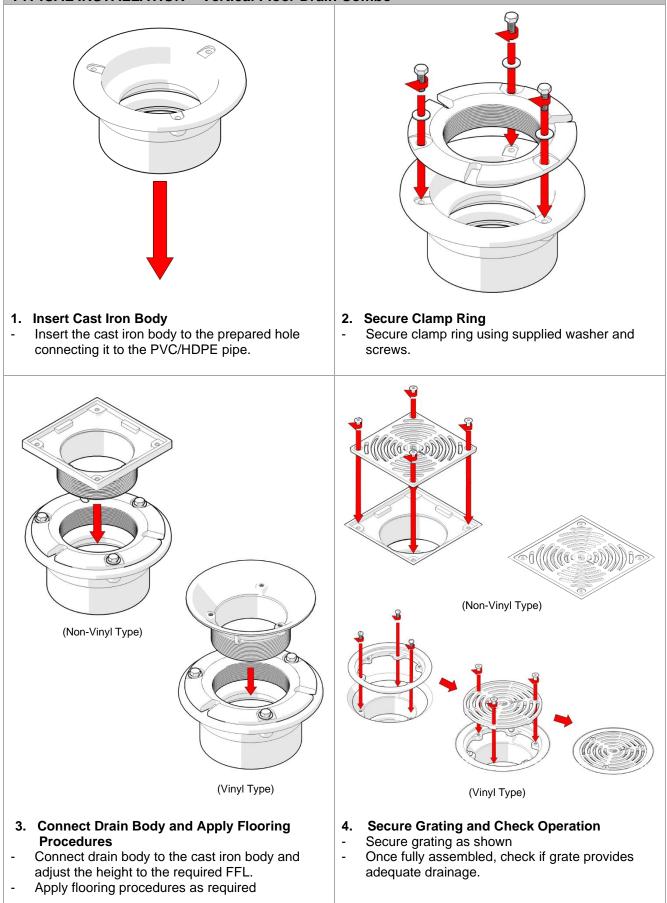
NOTE: Galvin Specialised continually strive to improve their products. Specifications may change without notice.



TYPICAL INSTALLATION – Horizontal Floor Drain Combo



TYPICAL INSTALLATION – Vertical Floor Drain Combo



MAINTENANCE AND CLEANING

Galvin Specialised products should be cleaned with a soft damp cloth using only mild liquid detergent or soap and water. Do not use cleaning agents containing a corrosive acid, scouring agent or solvents. Do not use cream cleaners, as they are abrasive. Use of unsuitable cleaning agents may damage the surface. Any damage caused in this way will not be covered by warranty.

Regular maintenance should be carried out in accordance with installation and troubleshooting guides provided with the product, the relevant Australian Standards, local authorities and state codes.

Tea staining is an installation and maintenance issue. To reduce the risk of tea staining, products should be regularly cleaned. In certain environments corrosion reducers/inhibitors may need to be regularly applied, and consideration should be given to the use of electropolishing or other surface coatings.

Note: It is recommended higher grades of stainless steel be specified for corrosive or coastal areas

TROUBLESHOOTING		
PROBLEM	CAUSE	RECTIFICATION
Water is not flowing	 Body contains debris or damage Grate contains debris or damage 	 Body must be clean and free from debris. Grate must be clean and free from debris.

WARRANTY

The warranty set forth herein is given expressly and is the only warranty given by the Galvin Engineering Pty Ltd. With respect to the product, Galvin Engineering Pty Ltd makes no other warranties, express or implied. Galvin Engineering Pty. Ltd. hereby specifically disclaims all other warranties, express or implied, including but not limited to the implied warranties of merchantability and fitness for a particular purpose.

Galvin Engineering Pty Ltd products are covered under our manufacturer's warranty available for download from www.galvinengineering.com.au. Galvin Engineering products must be installed in accordance with the installation instructions and in accordance with AS3500, PCA, relevant Australian Standards and local authorities applicable to product being installed. Galvin Engineering Pty Ltd expressly warrants that the product is free from operational defects in workmanship and materials for the warranty period as shown on the schedule in the manufacturer's warranty. During the warranty period, Galvin Engineering will replace or repair any defective products manufactured by Galvin Engineering without charge, so long as the terms of the Manufacturer's warranty are complied with.

The remedy described in the first paragraph of this warranty shall constitute the sole and exclusive remedy for breach of warranty, and Galvin Engineering Pty Ltd shall not be responsible for any incidental, special or consequential damages, including without limitation, lost profits or the cost of repairing or replacing other property which is damaged if this product does not work properly, other costs resulting from labour charges, delays, vandalism, negligence, fouling caused by foreign material, damage from adverse water conditions, chemical, electrical or any other circumstances over which Galvin Engineering has no control. This warranty shall be invalidated by any abuse, misuse, misapplication, improper installation or improper maintenance or alteration of the product.

Within Australia: 1300 514 074 Outside Australia: P: +61 (0)8 9338 2344 F: +61 (0)8 9338 2340 sales@galvinengineering.com.au www.galvinengineering.com.au ABN: 78 008 719 382 PERTH I SYDNEY I MELBOURNE I BRISBANE I ADELAIDE

